

International Student Arrival Guide

Fall 2023



DATE	IMPORTANT START-UP ACTIVITIES	
August 28 - 30	Arrival dates	
August 31 or September 1	School Orientation & English Assessment for new students	
September 5	First day of School – morning only	
September 12	Welcome Event at Green Bay (Program orientation)	



Contents

International Education Contact Information	
Introduction and Program Calendar	
Pre-departure	
Best Practices for Airport & Flight	
Arrival in Canada – step by step	
After Arrival	
What to bring, Cell Phones, Orientation	
Getting ready for School	
Stay Informed	
Other Information	
Travel and Arrival Protocol Checklist	



International Education Contact Information



Emergency Phone Line: +1-250-801-5684 Monitored 24 hours a day by one of our staff members

Central Okanagan International Education

1040 Hollywood Road Kelowna, BC, Canada V1X 4N2 Phone: (01) 250-470-3258 Email: <u>International.Education@sd23.bc.ca</u> Website: <u>www.internationaleducation.ca</u> Fax: (01) 250-870-5188 Office Hours 8:00am – 4:00pm



1-866-883-9787



Wendy Burridge Homestay Coordinator RSS/RMS <u>Wendy.Burridge@sd23.bc.ca</u> (01) 250-860-9729 ext. 8549



Lori McPhail Homestay Coordinator MBSS/CNB/GMS Lori.Mcphail@sd23.bc.ca (01) 250-860-9729 ext. 7249



Masao Matsubara Homestay Coordinator OKM/CMS <u>Masao.Matsubara@sd23.bc.ca</u> (01) 250-860-9729 ext. 5390



Nathalie Messent Homestay Coordinator KSS/GESS/KLO/DrK Nathalie.Messent@sd23.bc.ca (01) 250-860-9729 ext. 8233



Steve Cann District Principal <u>Steve.Cann@sd23.bc.ca</u> (01) 250-860-9729 ext. 7307



Violeta Malfair Director of Instruction <u>Violeta.Malfair@sd23.bc.ca</u> (01) 250-860-9729 ext. 7063



Raquel Steen Assistant Superintendent Raquel.Steen@sd23.bc.ca (01) 250-470-3258 ext. 6618



Karlee Sieben Homestay Support / Activities Karlee.Sieben@sd23.bc.ca (01) 250-860-9729 ext. 8389



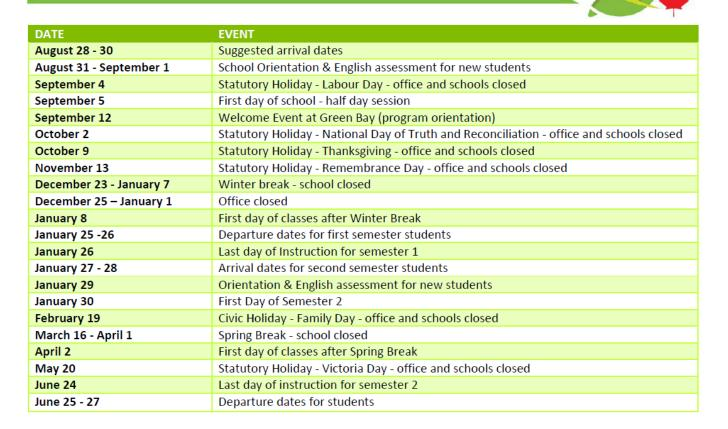
Introduction

We look forward to welcoming you to the Central Okanagan Public School District. Our staff continues to prepare for your arrival. We hope you are excited to start your new adventure very soon.

Our top priority is the health and safety of our students, host families, schools, and communities. Please take some time to review the travel and arrival information in this package. To ensure a smooth trip, it is important that students follow the protocol.

We look forward to hosting you in the beautiful Central Okanagan.

Central Okanagan International Education Program Dates 2023 - 2024





COVID-19 Travel - Emergency border measures have ended as of October 1, 2022

- Proof of COVID-19 vaccination is **not required**
- COVID-19 pre-entry and arrival tests are not required
- Quarantine after you enter Canada is not required
- Using ArriveCAN is not required
 - To save time at the border, you can still use ArriveCAN to complete your customs and immigration declaration before flying into Canada. Download the <u>ArriveCAN</u> app
- Health checks to board planes and trains are not required
- Wearing masks on planes and trains is not required, but recommended

If you have symptoms of COVID-19, you should not travel to Canada – reschedule.

Pre-Departure

Communication & Relationship Building

Contact your host family to get to know each other. A video chat using Zoom or Skype is a good way to do this. Remember to exchange emails and cell phone numbers with your host family.

Enter the International Education Emergency Number into your cell phone

+1-250-801-5684

Packing your Carry-on Luggage

Include the following in your carry-on bag:

- A copy of this document
- Passport
- Custodianship Documents
- Letter of Acceptance
- Letter of Introduction or Study Permit
- Host Family Profile with contact information
- Face mask and hand sanitizer
- Snacks
- Smart phone and charger
- Change of clothes, prescription medication (if needed).







Best Practices for Airport and Flight

Be Early

Airports have been busy. Please arrive early to allow plenty of time to check-in and go through security.



Practice Good Hygiene

It is recommended to wear a mask. Wash your hands frequently.




Stay Connected

Keep your cell phone charged in case you need to contact your host family. Free wi-fi is available in all Canadian airports.



Flight Changes

Students are asked to contact our **emergency phone line +1-250-801-5684** if their arrival time changes or if they need any assistance during their travels. Students should also contact their homestay family if their arrival time at the Kelowna International Airport is changed.



Central Okanagan Public Schools

1. Contact your host family when you land in Canada.

Together We Learn

- Let your host family know you have arrived.
- Update your expected arrival time in Kelowna.
 Airports have free wi-fi or activate your PhoneBox sim card in advance.
- 2. Have documents ready to show the immigration officer.
 - Passport

Arrival in Canada – step by step

- Letter of Acceptance
- Custodial Declaration
- ArriveCAN App receipt (if you choose to use ArriveCan)
- Host family profile
- Letter of Introduction from Government of Canada (Study Permit approval letter)
- 3. Very important: Get your Study Permit processed at immigration at your first Canadian Airport. Students staying in Canada longer than 6 months must have a Study Permit. After speaking with a border services officer, take your Letter of Introduction (study permit approval) to the immigration office for processing. This can only be done at your first Canadian Airport.
- 4. Find the gate to your connecting flight.











Missed a flight? Please contact your host family or call the emergency line **1-250-801-5684**

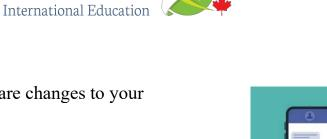
6. Board your flight to Kelowna - your new home in the Central Okanagan.

7. Meet your host family at the Kelowna Airport (YLW). Your host family and International Staff will be at the airport to welcome you.

- 5. Contact your host family if there are changes to your arrival time.

Together We Learn

Central Okanagan Public Schools











What To Do After Arrival

Get To Know Your Homestay

Get to know the members of your host family as well as the rules and routines of your home. Be sure to learn how to properly use the kitchen, washroom and laundry facilities. Have some fun!

Stay Connected

Let your homestay family know if you need anything. Check with your host family to make sure you have access to wi-fi. Contact your friends and family. It is important to check your email regularly for school and program updates.

Look In Your Welcome Bag

At the airport you will receive a Welcome Bag. Please look for;

- Things to do in the Central Okanagan during your first weeks
- Arrival week activity Beach rental of paddleboard, water bike, etc.
- Monthly activities to look forward to during the year
- Optional sightseeing trip offerings for 2023/24
- SIM card from Dropbox

Student Responsibilities

To keep you and your host family safe, it is important that you practice good hygiene. Some examples are washing your hands often, showering every day, cleaning the bathroom after using it, covering your mouth and nose with your elbow when you cough and sneeze.

Stay Healthy at School – Mental Wellness Phone Line

You have 24-hour access to our on-line counselling program -provides counselling in multiple languages. **1-866-883-9787** This program has trained counsellors who understand cultural differences and specialize in working with international students.













WHAT TO BRING

- Clothing for four seasons. Packing for all seasons is important. Students will have time to shop throughout the year if they need to purchase winter clothing.
- Athletic shoes and gym strip for Physical Education classes.
- Swimsuit for indoor and outdoor water activities
- Prescription medicine (if applicable)
- Basic school supplies
- Cell phone you will need a Canadian cell number

CELL PHONE PLANS

Students will need to have an active Canadian Cell phone number while in Canada. There is an option for students to obtain a Canadian phone number and mobile phone plan prior to arrival. Sim cards from PhoneBox will be in the student welcome bags they receive at the airport upon arrival for those that would like to use the service. <u>https://try.gophonebox.com/newarrivals/</u>



GETTING READY FOR SCHOOL

SCHOOL SUPPLIES

Most courses do not require any special school supplies. Students will need basic supplies such as lined paper (8 ½" x 11" with 3 holes), 3 ring binders, notebooks, pens, pencils, a calculator, an eraser, and a ruler. Students will also need athletic shoes and clothing for PE classes. Teachers will inform their students of any special supplies that are required on the first day of classes.

SCHOOL ORIENTATION

Date	Secondary	Middle
Thursday, August 31	RSS, KSS, OKM	GMS, CNB, RMS, CMS, KLO
Friday, September 1	MBSS, GESS	Dr. Knox

Secondary School Orientation Schedule

 8:30 am
 Arrival / Check-in. Enter main doors of the school. No School Busses. Host families to assist with transportation.

 9:00 am
 Orientation Begins

 12:00 pm
 Lunch and Snacks provided throughout the day

 Afternoon
 Activities or English Assessment for convalidating, graduating, and students requiring special documentation

 3:00 pm
 Dismissal. No School Busses. Host families to assist with transportation.

Middle School Orientation Schedule

- 9:00 am Arrival / Check-in at the office. No School Busses. Host families to assist with transportation.
- 9:00 am Orientation and English Assessment
- 12:00 pm Lunch and Snacks provided throughout the day
- 3:00 pm Dismissal. No School Busses. Host families to assist with transportation.



FIRST DAY OF SCHOOL

The first day of school is Tuesday September 5th. The first day of school is a half day (morning only). Buses run as scheduled in the morning and depart the school after early dismissal.

STAY INFORMED

GET TO KNOW YOUR SCHOOL WEBSITE

Get familiar with your schools website. The websites have a lot of useful information about your school. For your first days, you will want to know the bell schedule and block rotation of your classes. Your school website can be found on the <u>district school directory</u>.

CHECK YOUR EMAIL REGUALRLY

After arrival, important program information is sent to the students email entered in the application. Students should check their email daily so they do not want to miss out on information about activities, sightseeing trips, skiing/snowboarding, and many other opportunities.



INSTAGRAM

Follow us on Instagram @okgn23world







WEBSITE

Our website has a lot of information that students will find helpful. Students are encouraged to visit our website to access the calendar, forms and announcements. Our student handbook is also posted on our site.

Main page Student Page Program Activities Community Activities Medical Insurance Student Handbook Student Expectations Program Calendar

MEDICAL INSURANCE

Student will receive medical insurance through Study Insured. Student medical cards and policy number are sent by email from Study Insured. Students will also be given an envelope with this information printed upon arrival in Kelowna.

For detailed coverage information – <u>Medical Insurance</u>



Additional services available to our students through Study Insured.

- Virtual Health Service Licensed doctor available by secure video chat.
- **Stay Healthy at School** In person, video or phone mental health counselling. available in 180 languages.

OTHER RESOURCES

Vancouver Airport Travel Planning: <u>https://www.yvr.ca/en/passengers/travel-planning</u> Vancouver Airport - Connections Map: <u>https://www.yvr.ca/en/passengers/navigate-yvr/terminal-maps</u> Kelowna Airport: FAQ: <u>https://ylw.kelowna.ca/passengers/frequently-asked-questions</u>



Travel and Arrival Protocol Checklist

Pre-Departure

- □ Contact host family
 - O Introduce yourself
 - O Discuss expectations
 - O Make sure they have a current photo
 - O Provide arrival information and exchange contact information (cell & email)
- Optional: Download the <u>ArriveCAN</u> app and complete tasks at least 72 hours before arrival.
- \Box In carry on, pack the following:
 - O Passport and study permit
 - O Custodianship documents/Letter of Acceptance
 - O Letter of Introduction (study permit approval) if staying more than 6 months
 - O Host family profile and contact information
 - O Copy of this document

Airport and In-Flight

- □ Wear a mask (recommended)
- □ Wash hands frequently or use hand sanitizer
- □ Keep cell phone charged

Arrival in Canada

- □ Contact host family and confirm pick up point.
- □ Have all documents ready to proceed through immigration.
- Get your Study Permit processed at Immigration first port of entry (if applicable staying longer than 6 months).

Arrival in Kelowna

- □ Meet your homestay family and International Education staff.
- □ Get your Welcome Bag.
- □ International Education to scan your Study Permit.

In Homestay

- □ Your homestay family will provide you with food, a comfortable room, and Wi-Fi access.
- □ Get to know your homestay family.
- □ Learn the rules and expectations of your homestay.
- □ Stay connected with friends, family and homestay coordinator.
- □ Practice good hygiene, monitor your physical and mental well-being. If you are not feeling well, let your host family know.
- □ Check your email daily for information from our program.
- $\hfill\square$ Ask for help from your host family or homestay coordinator if you need it.





